

GenderBread person







Funded by the European Union. Views and opinions expressed are however those of the author(s) only and do not necessarily reflect those of the European Union or the European Education and Culture Executive Agency (EACEA). Neither the European Union nor EACEA can be held responsible for them.

Editor

Editor's Name, Organisation Name

Authors

Author Name, Organisation Name

This publication was carried out with the financial support of the European Commission under Erasmus + Project "AGDISTIS - Emotional Intelligence and intervention in non-normative behaviour and gender bullying", No. 2022-1-ES01-KA220-SCH-000087432

© June 2023 - INDEPCIE, Mehmet Sinan Dereli Ortaaokulu, Skill Up Srl, VAEV R&D, Colegio Séneca S.C.A, Istituto d'Istruzione Superiore "Margherita Hack".

Attribution, share in the same condition



(CC BY-SA): You are free to Share- copy and redistribute the material in any medium or format and Adapt – remix, transform, and build upon the material for any purpose, even commercially. The licensor cannot revoke these freedoms as long as you follow the license terms under the following terms:

Attribution – you must give appropriate credit, provide a link to the license, and indicate if changes were made. You may do so in any reasonable manner, but not in any way that suggest the licensor endorses you or your use

ShareAlike- If you remix, transform or build upon the material, you must distribute your contribution under the same license as the original

No additional restrictions - you may not apply legal terms.





Materials:

- INSTRUCTIONS (PAG.3 and 4)
- PLACEMENT (PAG.5)
- PRINTABLEs (PP.6 and 7)



Instructions:



- The GenderBread person is a fun way to introduce kids to the concepts of identity, sex and self-expression.
- Provide kids with scissors and ask them to cut on the dotted lines on pag.6.
- Once they have the figures for identity and attraction, they can write on them who they are, what they like and who they like, and stick them on the Gender Bread person with tape, pins or blue tack following the scheme of pag.5.
- Finally, for self-expression, the kids can just colour and dress the Gender Bread person as they wish, using colours, materials, and drawing clothes, hair etc.



Instructions:





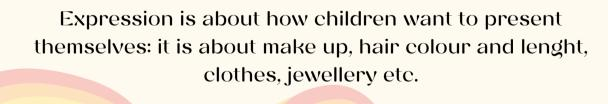
The identity is much more than gender: it is about what children like, what they dream of becoming etc.



Attraction does <u>not</u> have to be sexual: children can have little crushes, or particularly strong bonds with some of their peers



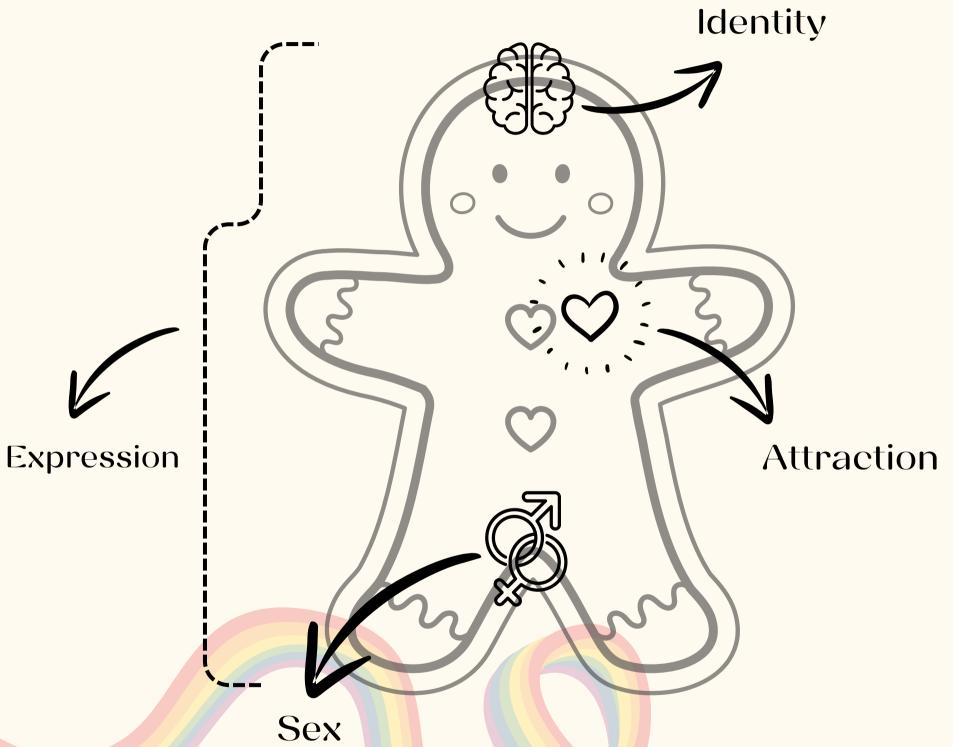
Sex is biological: in primary school children are already aware of the difference between girls and boys



THIS ACTIVITY IS COMPLEMENTARY TO AGDISTIS MODULE 1-GENDER, SEX AND SEXUAL ORIENTATION: A GUIDE. WE ADVISE READING THE MODULE BEFORE IMPLEMENTING THIS ACTIVITY.








2022-1-ES01-KA220-SCH-000087432





Co-funded by the European Union





responsible for them.





